TOSHIBA RF POWER AMPLIFIER MODULE

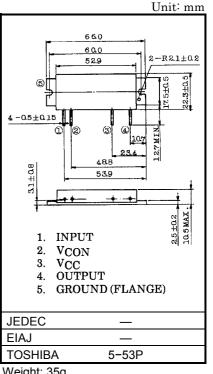
S-AV6

VHF MARINE FM RF POWER AMPLIFIER MODULE

• High Gain : $Po \ge 28W, GP \ge 21.4dB, \eta_T \ge 45\%$

MAXIMUM RATINGS ($Tc = 25^{\circ}C$)

CHARACTERISTIC	SYMBOL	RATING	UNIT	
DC Supply Voltage	V _{CC}	16	V	
DC Supply Voltage	V _{CON}	16	V	
Input Power	Pi	300	mW	
Operating Case Temperature Range	T _{c (opr)}	-30~100	°C	
Storage Temperature Range	T _{stg}	-40~110	°C	



Weight: 35g

ELECTRICAL CHARACTERISTICS (Tc = 25°C)

CHARACTERISTIC	SYMBOL	TEST CONDITION	MIN	TYP.	MAX	UNIT
Frequency Range	f _{range}	_	154	_	162	MHz
Output Power	Po		28	33	_	W
Power Gain	G _P	Pi = 200mW V_{CC} = 12.5V, V_{CON} = 12.5V Z_{G} = Z_{L} = 50 Ω	21.4	22.2	_	dB
Total Efficiency	η _T		45	50	_	%
Input VSWR	VSWR _{in}		_	1.5	2	_
Harmonics	HRM		_	-30	-25	dB
Load Mismatch	_	V _{CC} = 15V, V _{CON} = 12.5V Po = 30W (Pi = adjust) VSWR load 20: 1 all phase	No Degradation			_
Power Slump	_	Tc = -30~80°C V _{CC} = 12.5V, Pi = 200mW Po = 28W (@Tc = 25°C)	_	0.8	_	dB
Stability	_	V _{CC} = 12.5V, Pi = 200mW V _{CON} = 0~12.5V VSWR load 3: 1 all phase	All spurious output than 60dB below desired signal		_	

000707EAA2

damage to property.

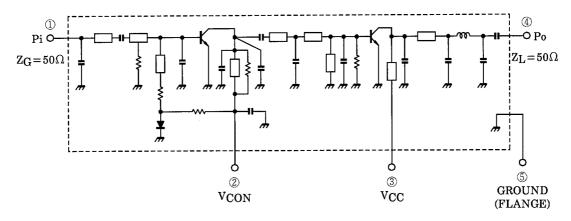
In developing your designs, please ensure that TOSHIBA products are used within specified operating ranges as set forth in the most recent TOSHIBA products specifications. Also, please keep in mind the precautions and conditions set forth in the "Handling Guide for Semiconductor Devices," or "TOSHIBA Semiconductor Reliability Handbook" etc..

TOSHIBA is continually working to improve the quality and reliability of its products. Nevertheless, semiconductor devices in general can malfunction or fail due to their inherent electrical sensitivity and vulnerability to physical stress. It is the responsibility of the buyer, when utilizing TOSHIBA products, to comply with the standards of safety in making a safe design for the entire system, and to avoid situations in which a malfunction or failure of such TOSHIBA products could cause loss of human life, bodily injury or

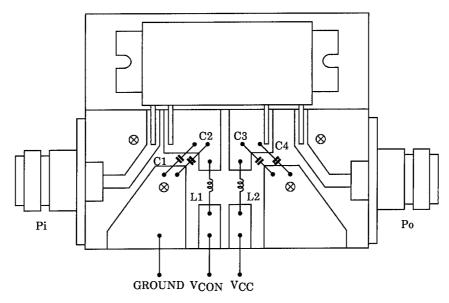
CAUTION

- This product has intersetting cap. Please pay attention for exceeding stress and foreign matter in your application. And not to take away the cap.
- Beryllia Ceramics is used in this product. The dust or vapor can be dangerous to humans. Do not break, cut, crush or dissolve chemically. Dispose of this product properly according to law. Do not intermingle with normal industrial or domestic waste.

SCHEMATIC



TEST FIXTURE



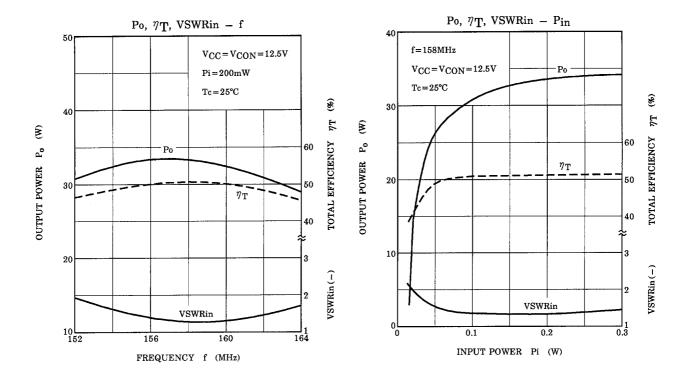
C1, C3: 15000pF

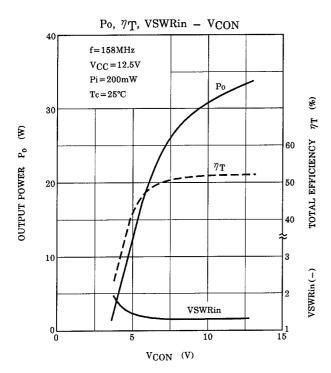
C2, C4 : $10\mu\text{F}$ L1, L2 : ϕ 0.8 ENAMEL WIRE, 8T, 5ID

[•] The TOSHIBA products listed in this document are intended for usage in general electronics applications (computer, personal equipment, office equipment, measuring equipment, industrial robotics, domestic appliances, etc.). These TOSHIBA products are neither intended nor warranted for usage in equipment that requires extraordinarily high quality and/or reliability or a malfunction or failure of which may cause loss of human life or bodily injury ("Unintended Usage"). Unintended Usage include atomic energy control instruments, airplane or spaceship instruments, transportation instruments, traffic signal instruments, combustion control instruments, medical instruments, all types of safety devices, etc.. Unintended Usage of TOSHIBA products listed in this document shall be made at the customer's own risk.

The information contained herein is presented only as a guide for the applications of our products. No responsibility is assumed by TOSHIBA CORPORATION for any infringements of intellectual property or other rights of the third parties which may result from its use. No license is granted by implication or otherwise under any intellectual property or other rights of TOSHIBA CORPORATION or others

The information contained herein is subject to change without notice.





CAUTION

These are only typical curves and devices are not necessarily guaranteed at these curves.

This datasheet has been download from:

www.datasheetcatalog.com

Datasheets for electronics components.